

State of Arizona – Department of Education

Informational Update

July 17, 2024



Agency Mission

The Arizona Department of Education is a service organization committed to raising academic outcomes and empowering parents.

Agency Values

Honesty and Integrity • Sense of Urgency • Spirit of Service • Quality • Continuous Improvement



Project Team Introduction



Project Team

- Colette Chapman Associate Superintendent
- Melissa Conner Senior Deputy Associate Superintendent
- Cara Alexander- Deputy Associate Superintendent
- Beth Neely Chief Information Officer
- Joe Carrillo Chief Technology Officer, Deputy CIO
- Sandeep Desai Information Security Officer
- Qur'an Nero Director of IT Program Management
- Venkesh Ethiraj Project Management Office Manager
- Deepika Kushwaha IT Project Manager
- Spencer Ammons Product Manager State Nutrition (LINQ)
- Amy Basnage Director of Professional Services State Nutrition (LINQ)

Project Status



Description of Project

This project is to build a customized Child Nutrition Program (CNP) information and claiming system that:


- Functions as a web-based tool to assist the customer in maximizing exceptional USDA program operations by providing ADE enhanced tools to access detailed program data, review local agency participation data, monitor entities for program growth opportunities and for compliance measures
 - Meets Federal program requirements for application and renewal processes by reducing data entry redundancies
 - Meets Federal program requirements for local agency claim submission and accounts payable/receivable tracking including reconciliation with ADE accounting systems
 - Processes Review and Tracking Deficiencies
 - Creates Reports and Data Extracts
 - Direction Delimber was an ent Claime Delimber and Advisor as an enter

Updates

- Overall project completion is 81%
- Milestone 1 is 100% complete
- Milestone 2 is 100% complete
- Milestone 3 is 100% complete
- **Milestone 4 (Non-MVP)** is **13**% complete (Includes: APIs, budgets, Dashboards, Management Plans, Provider operations and list, Provisions, Reports, Serious deficiency, and Site Applications).
- The target go-live date of 7/1 was missed by LINQ due to multiple showstopper items reported by ADE.
- ADE completed a Risk Assessment and is preparing a Change Request.

Project Timeline





Project Health Card Overall Project Health is Red



Overall i Tojece Treater is Neu							
Schedule	 The go-live scheduled for July 1, 2024, has been postponed due to LINQs inability to resolve the list of showstopper bugs and issues. Beta testing could not be completed as there was a Sync issue between production and UAT environments. 						
Milestones	 Milestone 3 was delivered to ADE for UAT testing with a large volume of bugs and issues. Milestone 4 development work is impacted by QA and UAT findings from Milestone 3. 						
Budget	Payments to LINQ have not yet resumed.						
Risks	Milestone 4 is at risk as non-MVP items were moved from the prior milestones to allow more time for bug resolution.						
Issues	Showstopper bugs that impacted 7/1 go-live date: Fixing At-Risk Claims when SFAs apply in SNP ASCSP claims when SFAs apply in SNP CACFP Claims: it cannot be submitted due to shift error State Dashboards missing data Management Plan revisions Backdating Site Applications & Provider Applications Area Eligibility documents not found Specialist assignment issues SNP APIs may not work Missing entities and incorrect attributes Production Environment - Documents module Date Established and Expires did not populate in production FNS 10 is not pulling total meal counts for NSLP/SSO, SBP, ASCS, and SMP						

Financial Burndown Chart

ARIZONA	
DEPARTMENT OF ADMINISTRATION	
TECHNOLOGY	

Project Costs by Category	FY20*	FY21*	FY22*	FY23*	FY24*	FY25	Total		
Professional & Outside Services (Contractors)	\$449,677	\$237,894	\$995,298	\$422,938	\$67,500	\$283,093	\$2,456,400		
Hardware	-	-	-	-	-	-	-		
Software	-	-	-	-	-	-	-		
License & Maintenance Fees	\$68,000	\$68,000	\$70,000	\$72,100	\$74,300	\$426,575 (Maintenance Only)	\$778,975		
Other Operational Expenditures (ADE MOA's)	\$13,068	\$117,606	\$123,358	\$152,788	\$184,360		\$591,450		
Total Development	\$462,745	\$355,500	\$1,118,656	\$575,726	\$251,860	\$283,093	\$3,047,580		
Total Operational	\$68,000	\$68,000	\$70,000	\$72,100	\$74,300	\$426,575	\$778,975		

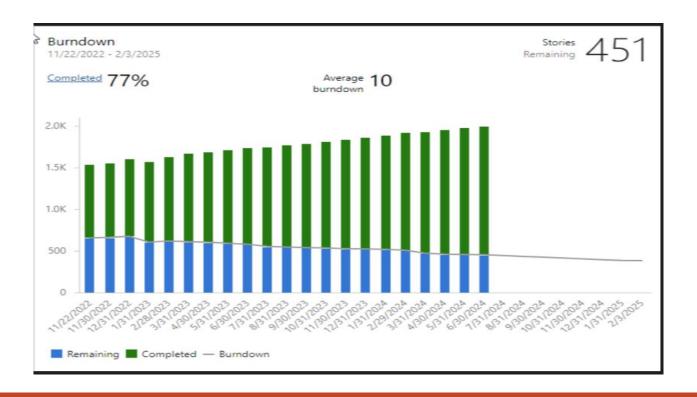
*Actual project costs

Note: Payments to LINQ have not yet resumed

Project Burndown Chart



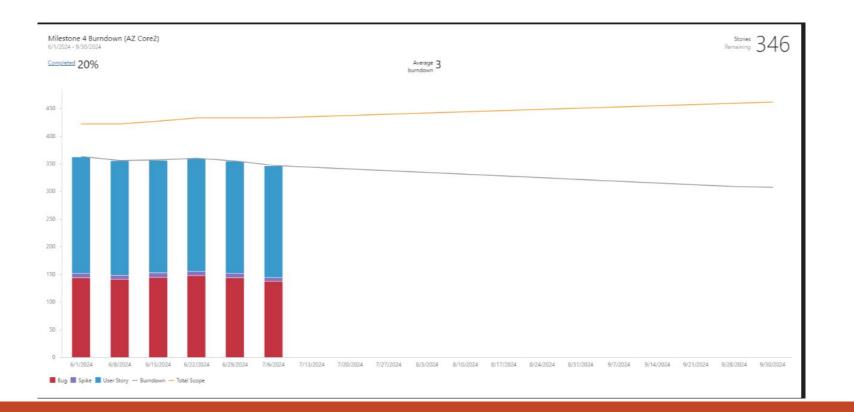
CORE 2 Burndown



Project Burndown Chart



Milestone 4 Burndown(CORE2)



Project Burndown Chart



CORE Burndown



Q & A Session